

Catchment Summary - Old Crown Inn Sheffield



© 2023 CACL limited and all other applicable third party notices (Acorn, Population Estimates and Projections, United and all other applicable third party notices (Acorn, Population Estimates and Projections, United Date Demographics) can be found at www.caci co.uk/convrightnotices and

	Over GB Average						*WT= Walktim	ie, **DT= Drivetir
Around GB Average			Catchment Size (Counts)			Index vs GB Average		
Under GB Average		10 min WT*	20 min WT*	20 min DT**	10 min WT*	20 min WT*	20 min DT*	
	Population		16,554	51,810	532,604	313	356	140
						Population & Adults	s 18+ index is based o	n all pubs
	Adults 18+		14,017	45,616	425,865	322	255	143
	Competition Pubs		14	108	465	93	338	128
	Adults 18+ per Compe	tition Pub	1,001	422	916	121	51	111
	% Adults Likely to Drin	k	77.8%	79.7%	81.5%	94	97	99
	Low		56.6%	61.5%	40.8%	220	240	159
Affluence	Medium		16.1%	17.9%	30.8%	41	45	78
*Affluence does not include Not Private	High		14.8%	16.3%	26.7%	44	49	80
Amuence does not include Not Frivate	18-24		6,122	19,951	74,393	456	475	172
	25-34		3,457	12,335	87,496	157		
Age Profile	35-44		1,840	5,225	62,826	86	78	92
45-64			1,746	5,231	116,051	41	40	85
	65+		852	2,874	85,099	27	29	84
		4 = 000						
0000 - 0000 - 18-24 25-34	35-44 45-64 65+ nin WT*		25-34 35-44 4: 20 min WT*	5-64 65+	80,000 - 60,000 - 40,000 - 20,000 - 0	25-34 3 ■ 20 min	35-44 45-6 DT**	4 65+
18-24 25-34		5,000 -	20 min WT*	5-64 65+ tchment Size (Cou	60,000 - 40,000 - 20,000 - 0	■ 20 min		
000 - 0		5,000 -	20 min WT*		60,000 - 40,000 - 20,000 - 0	■ 20 min	DT**	rage
000 - 000 - 0 18-24 25-34 ■ 10 m		5,000 -	■ 20 min WT*	tchment Size (Cou	60,000 - 40,000 - 20,000 - 0 18-24	■ 20 min	DT**	rage
000 - 0	nin WT*	5,000 -	20 min WT* Ca 10 min WT*	tchment Size (Cou 20 min WT*	60,000 - 40,000 - 20,000 - 0 18-24 ints) 20 min DT**	20 min	DT** dex vs GB Aver 20 min WT*	rage 20 min DT*
000 - 000 - 0 18-24 25-34 ■ 10 m	nin WT*	5,000 -	20 min WT* Ca 10 min WT* 9,051 (55%)	20 min WT* 28,046 (54%)	60,000 - 40,000 - 20,000 - 0 18-24 ints) 20 min DT**	■ 20 min Inc 10 min WT*	DT** dex vs GB Aver 20 min WT*	rage 20 min DT*
000 - 000 - 0 18-24 25-34 ■ 10 m	Male Female	5,000 -	20 min WT* Ca 10 min WT* 9,051 (55%) 7,503 (45%)	20 min WT* 28,046 (54%) 23,764 (46%)	60,000 - 40,000 - 20,000 - 18-24 Ints) 20 min DT** 266,621 (50%) 265,983 (50%)	■ 20 min 10 min WT* 111 90	dex vs GB Aver 20 min WT* 109 91	20 min DT*
000 - 000 - 0 18-24 25-34 ■ 10 m	Male Female Employed: Full-time	5,000 -	20 min WT* Ca 10 min WT* 9,051 (55%) 7,503 (45%) 3,628 (26%)	20 min WT* 28,046 (54%) 23,764 (46%) 12,301 (27%)	60,000 - 40,000 - 20,000 - 18-24 20 min DT** 266,621 (50%) 265,983 (50%) 140,507 (36%)	■ 20 min 10 min WT* 111 90	DT** dex vs GB Aver 20 min WT* 109 91 66	20 min DT* 101 99
000 - 000 -	Male Female Employed: Full-time Employed: Part-time	5,000 -	20 min WT* Ca 10 min WT* 9,051 (55%) 7,503 (45%) 3,628 (26%) 1,070 (8%)	20 min WT* 28,046 (54%) 23,764 (46%) 12,301 (27%) 2,954 (7%)	60,000 - 40,000 - 20,000 - 18-24 ints) 20 min DT** 266,621 (50%) 265,983 (50%) 140,507 (36%) 50,016 (13%)	10 min WT* 1111 90 62 59	DT** dex vs GB Aver 20 min WT* 109 91 66 51	20 min DT* 101 99 86 98

See the Glossary page for further information on the above variables

Other

Total Worker Count

7,449 (53%)

5,841

24,369 (54%) 115,509 (29%)

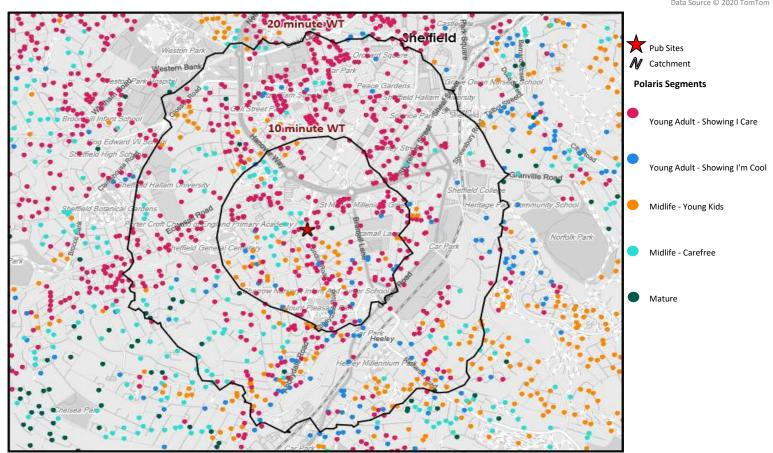
28,325

216,685





© 2023 CACI Limited and all other applicable third party notices (Acorn) can be found at www.



Polaris Profile by Catchment

*WT= Walktime, **DT= Drivetime

					.,		
	Population Count			Index vs GB average			
Polaris Segment	10 min WT*	20 min WT*	20 min DT**	10 min WT*	20 min WT*	20 min DT**	
Young Adult - Showing I Care	8,029	32,794	102,166	642	806		
Young Adult - Showing I'm Cool	751	2,014	24,871	58	48	63	
Midlife - Young Kids	1,760	4,562	113,310	40	32	85	
Midlife - Carefree	1,698	3,964	91,581	58	41	102	
Mature	21	314	87,036	1	2	73	
Not Private Households	1,758	1,968	6,901	872	300	113	
Total	14,017	45,616	425,865				





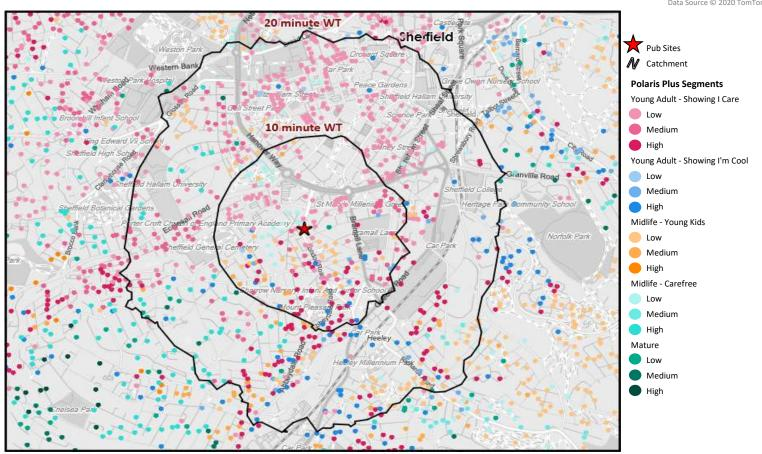
© 2023 CACI Limited and all other applicable third party notices (Acorn) can be found at ww







© 2023 CACI Limited and all other applicable third party notices (Acorn) can be found at www



Polaris Plus Profile by Catchment

*WT= Walktime, **DT= Drivetime

				WI = Walktime, **DI = Drivetime			
	P	Population Count			Index vs GB average		
Polaris Plus Segment	10 min WT*	20 min WT*	20 min DT**	10 min WT*	20 min WT*	20 min DT**	
Young Adult - Showing I Care							
Low	4,900	22,009	49,559	834	1,151	278	
Medium	1,491	5,872	14,714				
High	1,638	4,913	37,893		320		
oung Adult - Showing I'm Cool							
	70	334	481	49	71	11	
Medium	248	613	9,074	48	36	58	
High	433	1,067	15,316	69	52	80	
Aidlife - Young Kids							
Low	1,243	3,307	72,048	80	65	152	
	517	1,255	34,653	25	18	55	
High	0	0	6,609	0	0	29	
lidlife - Carefree							
Low	1,698	2,233	29,611				
	0	257	33,140	0	8	116	
High	0	1,474	28,830	0	30	62	
/lature							
Low	21	165	22,244	3	6	88	
Medium	0	149	39,691	0	3	74	
High	0	0	25,101	0	0	63	
lot Private Households	1,758	1,968	6,901	872	300	113	





© 2023 CACI Limited and all other applicable third party notices (Acorn) can be found at www

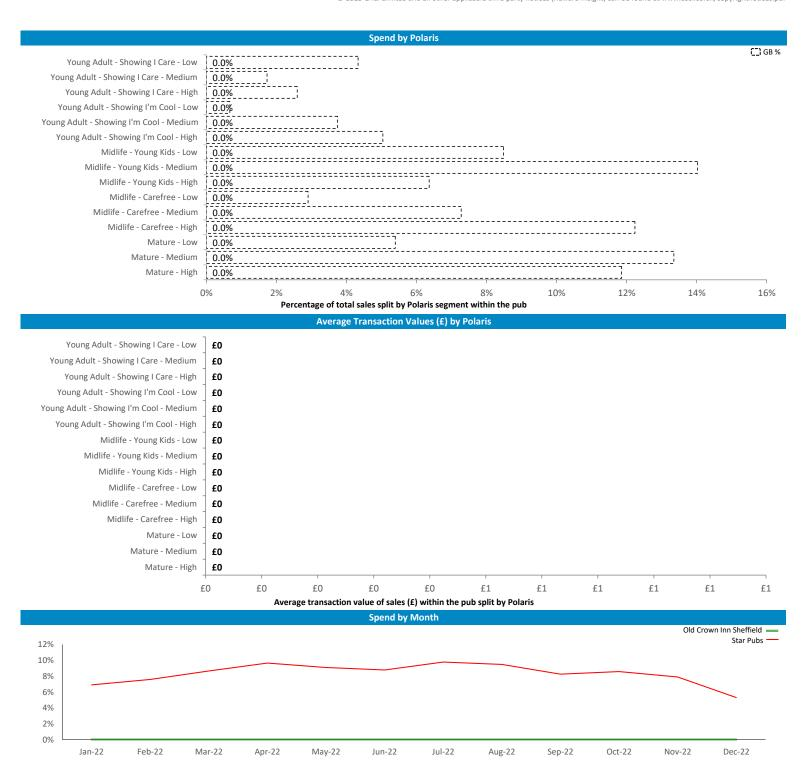




Transactional Data Summary - Old Crown Inn Sheffield



© 2023 CACI Limited and all other applicable third party notices (Reward Insight) can be found at www.caci.co.uk/copyrightnotices.pdf

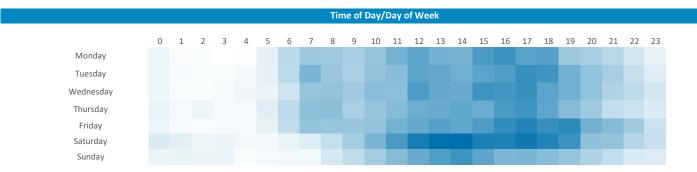




Mobile Data Summary - Old Crown Inn Sheffield



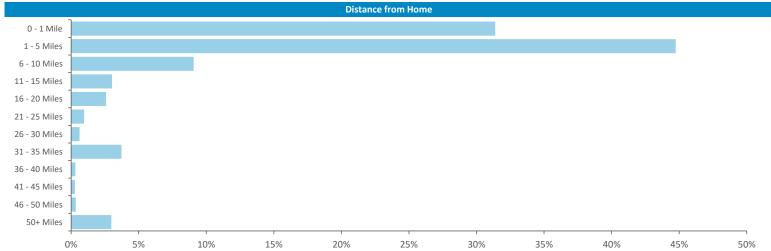
© 2023 CACI Limited and all other applicable third party notices (©2022, Digital Envoy, All Rights Reserved) can be found at www.caci.co.uk/copyrightnotices.pd



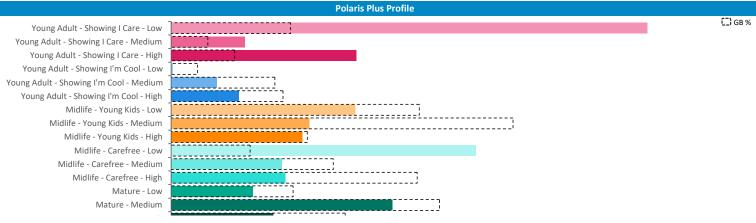
Time of day and day of week busyness from within a 60m radius of the pub calculated using GPS data



Seasonality of footfall from within 60m of the pub. Over 100 index indicates it is busier than average



Illustrates how far those seen within 60m of the pub have travelled from their home location to get there

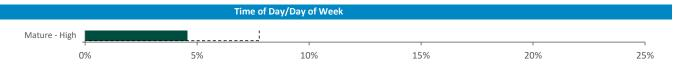




Mobile Data Summary - Old Crown Inn Sheffield



© 2023 CACI Limited and all other applicable third party notices (©2022, Digital Envoy. All Rights Reserved) can be found at www.caci.co.uk/copyrightnotices.pd



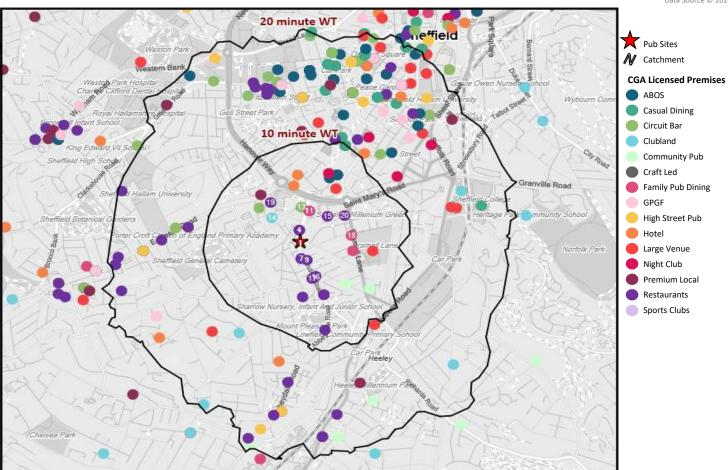
Polaris profile of people passing within 60m of the pub, these represent the potential customers walking past the door



CGA Summary - Old Crown Inn Sheffield



© 2023 CACI Limited and all other applicable third party notices (CGA) can be found at www.caci.co.uk/copyrightnotices.pu



Nearest 20 Pubs

Ref. Name	Postcode	Operator	Segment	Distance (miles)
1 Stack Lounge	S 2 4LE	Independent Free	High Street Pub	0.0
1 Barrel Inn	S 2 4LE	*Other Small Retail Groups	Community Pub	0.0
1 Old Crown Inn	S 2 4LE	Star Pubs & Bars	Community Pub	0.0
4 Yama Sushi Noodle Bar	S 2 4LR	Independent Free	Restaurants	0.1
4 Barrys Bar	S 2 4LR	Stonegate Pub Company	Family Pub Dining	0.1
4 Zeugma Iki Restaurant	S 2 4LR	Independent Free	Restaurants	0.1
7 Zeugma	S 2 4LT	Independent Free	Restaurants	0.1
7 Noodle Inn	S 24LT	Independent Free	Restaurants	0.1
9 Cremorne	S 2 4LH	Independent Free	Community Pub	0.1
9 Saigon 68	S 2 4LH	Independent Free	Restaurants	0.1
11 Candy Town Chinese Restaurant	S 2 4LA	Independent Free	Restaurants	0.1
11 Clubhouse	S 2 4LA	Independent Free	Family Pub Dining	0.1
13 Beer Engine	S 11 8FJ	Independent Free	Circuit Bar	0.2
14 Nuffield Health Fitness & Wellbeing Centr	e S 11 8HA	Cannons Group Ltd	Clubland	0.2
15 Oisoi Gathering	S 24QF	Independent Free	Restaurants	0.2
16 Orchid	S 24LJ	Independent Free	Restaurants	0.2
17 Vietnamese Noodle Bar	S 2 4LW	Independent Free	Restaurants	0.2
18 Cricketers Arms	S 2 4RD	Unknown	Family Pub Dining	0.2
19 Baan Thai	S 11 8HY	Independent Free	Restaurants	0.2
20 Lykke	S 2 4RB	Independent Free	Restaurants	0.2