

Catchment Summary - Fox Inn Boars Hill



© 2023 CACI Limited and all other applicable third party notices (Acorn, Population Estimates and Projections, Up to Date Demographics) can be found at www.caci.co.uk/copyrightnotices.pdf

	Over GB Average						*WT= Walktim	e, **DT= Drivet
	Around GB Average			atchment Size (Co	unts)	In	dex vs GB Ave	age
	Under GB Average		10 min WT*	20 min WT*	20 min DT**	10 min WT*	20 min WT*	20 min DT
	Population		0	1,114	270,691	0	8	71
						Population & Adult	s 18+ index is based o	n all pubs
	Adults 18+		0	942	216,038	0	5	72
	Competition Pubs		0	3	341	0	9	94
	Adults 18+ per Competition	n Pub	0	314	634	0	38	77
	% Adults Likely to Drink		0.0%	86.1%	83.0%	0	104	101
	Low		0.0%	1.7%	23.5%	0	7	92
Affluence	Medium		0.0%	9.6%	25.9%	0	24	66
officer and a second in all of a Net Daire	High		0.0%	79.9%	48.7%	0	238	145
ffluence does not include Not Priva	18-24		0	55	40,926	0	61	186
	25-34		0	97	37,199	0	66	103
Age Profile	35-44		0	81	31,311	0	56	90
	45-64		0	379	60,698	0	133	88
	65+		0	330	45,904	0	155	89
		0 - 0 - 0 - 0 - 0 - 0 - 0 - 0 - 0 - 0 -	.34 35-44 4: 20 min WT*	5-64 65+	50,000 - 40,000 - 30,000 - 20,000 - 0 - 18-24	25-34 3 ■ 20 min	5-44 45-6 DT**	4 65+
				atchment Size (Co		Index vs GB Avera		
			10 min WT*	20 min WT*	20 min DT**	10 min WT*	20 min WT*	20 min D
Gender	Male		0 (0%)	537 (48%)	137,791 (51%)	0	97	103
	Female		0 (0%)	577 (52%)	132,900 (49%)	0	102	97
	Employed: Full-time		0 (0%)	301 (38%)	81,473 (41%)	0	92	98
	Employed: Part-time		0 (0%)	104 (13%)	22,057 (11%)	0	102	85
	- Emproyear Fair Cilic		3 (0/0)	10 7 (13/0)	22,007 (11/0)	- 0	102	- 03

See the Glossary page for further information on the above variables

Self employed

Unemployed

Total Worker Count

Retired

Other

Economic Status

(16-74)

0 (0%)

0 (0%)

0 (0%)

0 (0%)

0

138 (18%)

5 (1%)

125 (16%)

112 (14%)

294

17,531 (9%)

3,087 (2%)

19,651 (10%)

55,438 (28%)

132,391

92

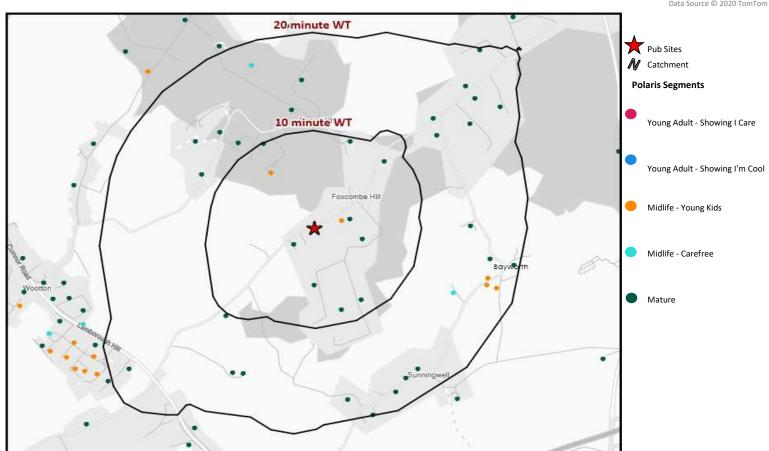
27

116





© 2023 CACI Limited and all other applicable third party notices (Acorn) can be found at www.caci.co.i



Polaris Profile by Catchment

*WT= Walktime, **DT= Drivetime

						-,
	Population Count			Index vs GB average		
Polaris Segment	10 min WT*	20 min WT*	20 min DT**	10 min WT*	20 min WT*	20 min DT**
Young Adult - Showing I Care	0	0	35,305	0	0	183
Young Adult - Showing I'm Cool	0	0	18,820	0	0	95
Midlife - Young Kids	0	67	62,029	0	23	91
Midlife - Carefree	0	27	39,359	0	14	87
Mature	0	765	56,677	0	290	94
Not Private Households	0	83	3,848	0	613	124
Total	0	942	216.038			

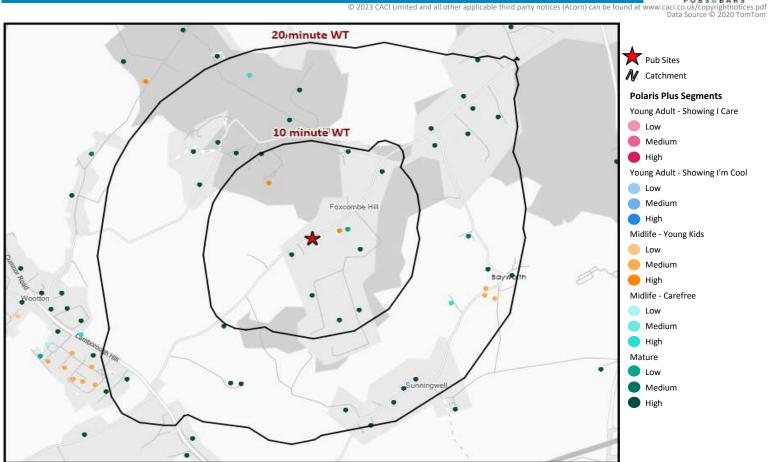




© 2023 CACI Limited and all other applicable third party notices (Acorn) can be found at www







Polaris Plus Profile by Catchment

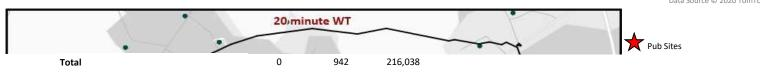
*\^/T- \^	/alktima	**DT-	Drivetime
	vaikuiiie,		Drivetime

		vvi – vvaktine,						
	F	Population Count			Index vs GB average			
Polaris Plus Segment	10 min WT*	20 min WT*	20 min DT**	10 min WT*	20 min WT*	20 min DT**		
Young Adult - Showing I Care								
Low	0	0	24,077	0	0	266		
Medium	0	0	4,495	0	0	153		
High	0	0	6,733	0	0	93		
Young Adult - Showing I'm Cool								
Low	0	0	265	0	0	12		
Medium	0	0	576	0	0	7		
High	0	0	17,979	0	0	186		
Midlife - Young Kids								
Low	0	0	15,827	0	0	66		
Medium	0	57	32,270	0	41	100		
High	0	10	13,932	0	20	120		
Midlife - Carefree					•			
Low	0	0	3,228	0	0	44		
Medium	0	0	3,072	0	0	21		
High	0	27	33,059	0	26	140		
Mature								
Low	0	16	7,423	0	29	58		
Medium	0	33	15,640	0	28	57		
High	0	716	33,614	0	810			
Not Private Households	0	83	3.848	0	613	124		





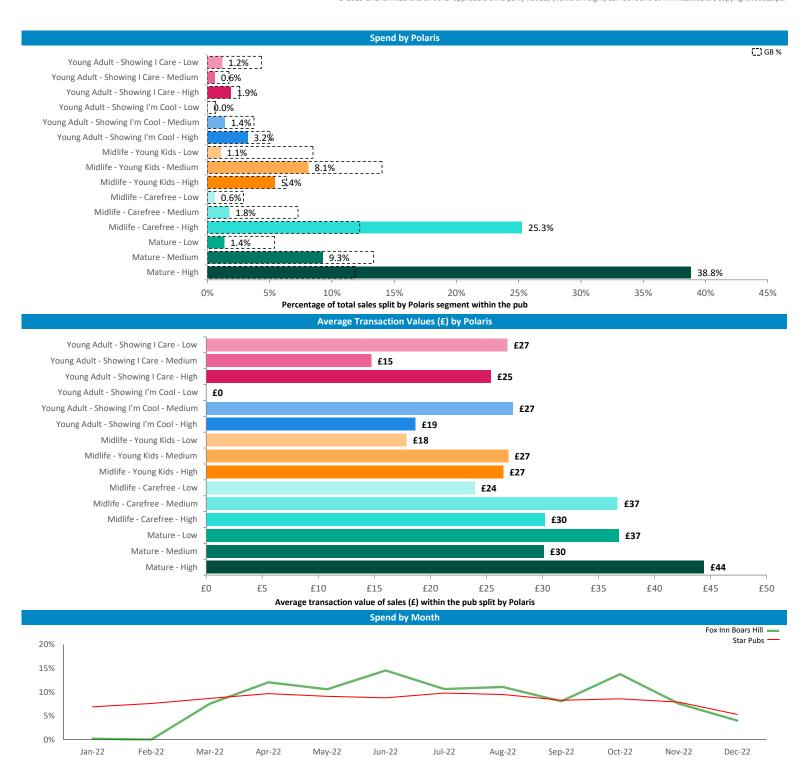
© 2023 CACI Limited and all other applicable third party notices (Acorn) can be found at www



Transactional Data Summary - Fox Inn Boars Hill



© 2023 CACI Limited and all other applicable third party notices (Reward Insight) can be found at www.caci.co.uk/copyrightnotices.pdf

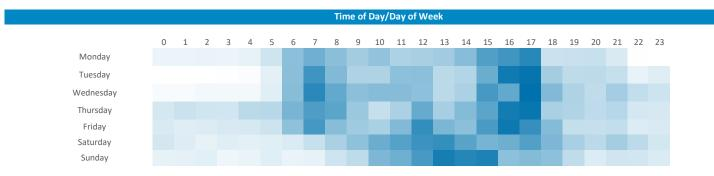




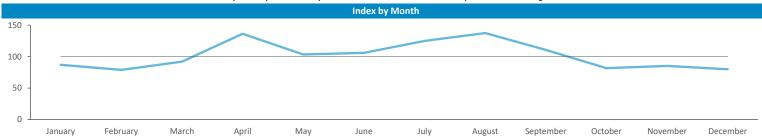
Mobile Data Summary - Fox Inn Boars Hill



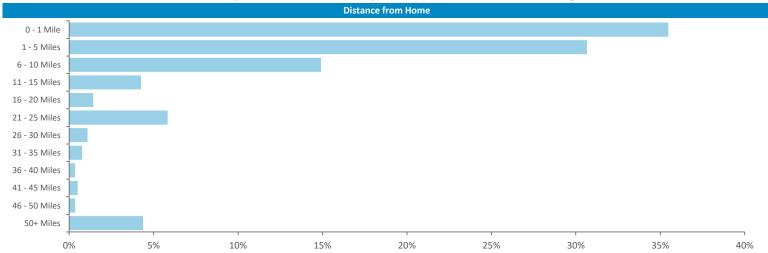
© 2023 CACI Limited and all other applicable third party notices (©2022, Digital Envoy. All Rights Reserved) can be found at www.caci.co.uk/copyrightnotices.pdi



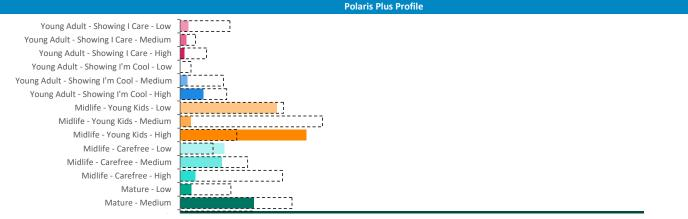
Time of day and day of week busyness from within a 60m radius of the pub calculated using GPS data



Seasonality of footfall from within 60m of the pub. Over 100 index indicates it is busier than average



Illustrates how far those seen within 60m of the pub have travelled from their home location to get there



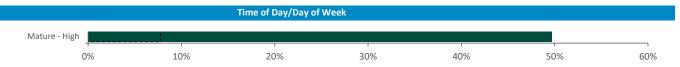
([]) GB %



Mobile Data Summary - Fox Inn Boars Hill



© 2023 CACI Limited and all other applicable third party notices (©2022, Digital Envoy. All Rights Reserved) can be found at www.caci.co.uk/copyrightnotices.pd



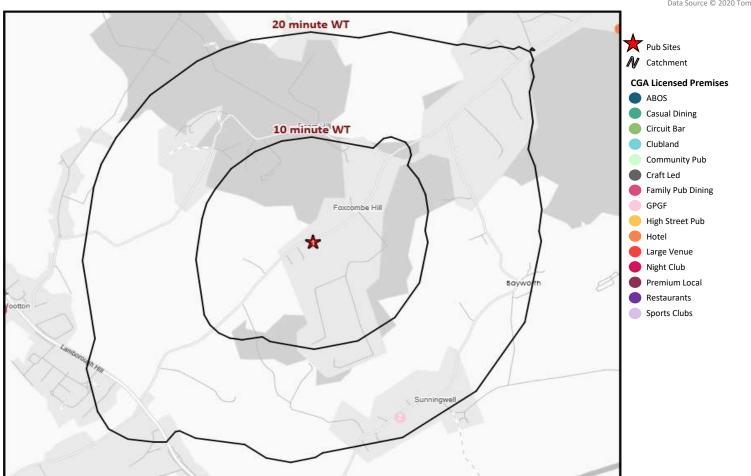
Polaris profile of people passing within 60m of the pub, these represent the potential customers walking past the door



CGA Summary - Fox Inn Boars Hill



© 2023 CACI Limited and all other applicable third party notices (CGA) can be found at www.caci.co.uk/copyrightnotices.pdf



Nearest 20 Pubs								
Ref	. Name	Postcode	Operator	Segment	Distance (miles)			
1	Fox Inn	OX 1 5DR	Star Pubs & Bars	GPGF	0.0			
2	Flowing Well	OX13 6RB	Greene King	GPGF	0.7			
3	Bystander	OX13 6DN	Greene King	Family Pub Dining	1.0			