

Catchment Summary - North Terrace Newcastle



© 2023 CACL Limited and all other applicable third party notices (Acorn. Population Estimates and Projections. Up to Date Demographics) can be found at www.caci.co.uk/convigibilitontices.ndd

	Over GB Average			,	s, Up to Date Demograph			e, **DT= Drivetim	
Around GB Average			C	Catchment Size (Counts)			Index vs GB Average		
	Under GB Average		10 min WT*	20 min WT*	20 min DT**	10 min WT*	20 min WT*	20 min DT**	
	Population		4,867	19,252	777,621	92	132	205	
						Population & Adults	18+ index is based of	n all pubs	
	Adults 18+		4,553	16,981	624,923	105	95	209	
	Competition Pubs		4	27	762	27	84	210	
	Adults 18+ per Competition	ı Pub	1,138	629	820	138	76	99	
	% Adults Likely to Drink		80.6%	81.3%	81.7%	98	99	99	
	Low		77.6%	67.1%	42.4%	302	261	165	
Affluence	Medium		12.4%	18.8%	33.7%	32	48	86	
	High		5.6%	12.9%	22.3%	17	39	67	
*Affluence does not include Not Private	Households								
	18-24		2,595	6,845	86,423	658		137	
	25-34		851	5,510	113,769	132	215	110	
Age Profile	35-44		292	1,613	95,893	47	65	96	
	45-64 65+		543 272	1,958 1,055	186,054 142,784	44 29	40 29	94 96	
,000 - ,500 - ,500 - ,000 - 500 - 0 - 18-24 25-34 ■ 10 m	4,0 3,0 2,0 1,0 35-44 45-64 65+	000 - 000 - 000 - 000 -		5-64 65+	200,000 - 180,000 - 160,000 - 140,000 - 120,000 - 100,000 - 80,000 - 40,000 - 20,000 - 0	25-34 3 ■ 20 min	85-44 45-6	4 65+	
			20 min WT* Catchment Size (Counts)			Index vs GB Average			
			10 min WT*	20 min WT*	20 min DT**	10 min WT*	20 min WT*	20 min DT**	
Gender	Male		2,599 (53%)	10,577 (55%)	384,903 (49%)	108	111	100	
Gender	Female		2,268 (47%)	8,675 (45%)	392,718 (51%)	92	89	100	
	Employed: Full-time		996 (22%)	4,460 (27%)	229,977 (40%)	53	64	96	
	Employed: Part-time		173 (4%)	1,147 (7%)	72,974 (13%)	30	53	98	
Economic Status	Self employed		249 (6%)	1,201 (7%)	37,009 (6%)	58	75	67	
	Unemployed		68 (2%)	357 (2%)	15,926 (3%)	64	90	117	
(16-74)	Onemployed		08 (270)	337 (270)	13,320 (370)	04	90	11/	

See the Glossary page for further information on the above variables

Other

Total Worker Count

2,693 (60%)

2,818

8,713 (52%)

24,219

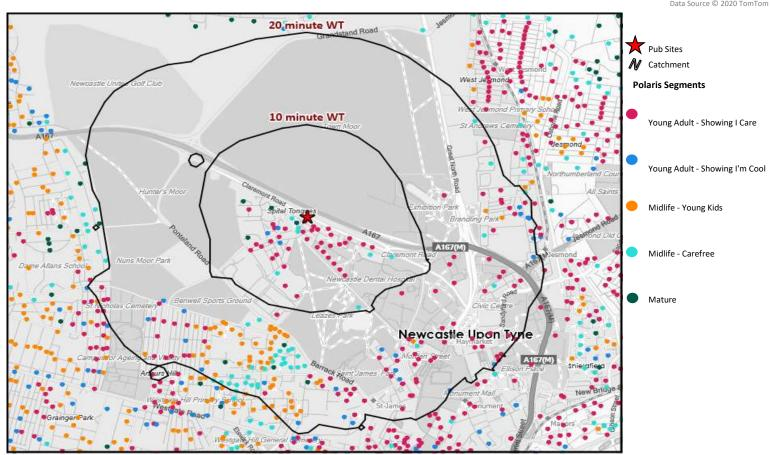
137,850 (24%)

420,925





© 2023 CACI Limited and all other applicable third party notices (Acorn) can be found at www.caci.co



Polaris Profile by Catchment

*WT= Walktime, **DT= Drivetime

	•					,		
	Population Count			Index vs GB average				
Polaris Segment	10 min WT*	20 min WT*	20 min DT**	10 min WT*	20 min WT*	20 min DT**		
Young Adult - Showing I Care	3,555	11,328	65,826	875	748	118		
Young Adult - Showing I'm Cool	85	1,501	71,305	20	96	124		
Midlife - Young Kids	70	1,845	220,604	5	35	112		
Midlife - Carefree	410	1,572	132,475	43	44	101		
Mature	235	537	125,421	18	11	72		
Not Private Households	198	198	9,292	302	81	103		
Total	4,553	16,981	624,923					





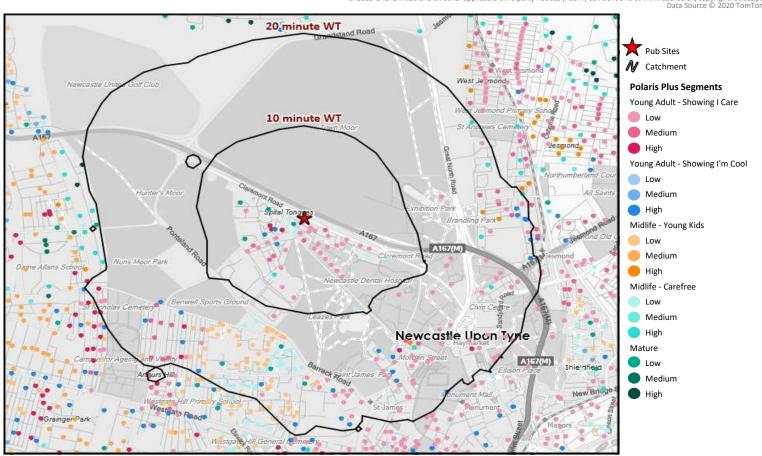
© 2023 CACI Limited and all other applicable third party notices (Acorn) can be found at ww







© 2023 CACI Limited and all other applicable third party notices (Acorn) can be found at www.caci



Polaris Plus Profile by Catchment


*WT= Walktime, **DT= Drivetime

					vvi- vvaiktiiii	e, DI-Dilvetille	
	F	Population Count			Index vs GB average		
Polaris Plus Segment	10 min WT*	20 min WT*	20 min DT**	10 min WT*	20 min WT*	20 min DT**	
Young Adult - Showing I Care							
Low	2,842	7,628	41,264	1,489	1,071	157	
Medium	566	3,145	10,031	912	1,359	118	
High	147	555	14,531	96	97	69	
Young Adult - Showing I'm Cool							
Low	0	329	432	0	188	7	
Medium	0	0	30,898	0	0	134	
High	85	1,172	39,975	42	154		
Midlife - Young Kids							
Low	70	1,724	118,556	14	91	171	
Medium	0	48	74,274	0	2	80	
High	0	73	27,774	0	8	82	
Midlife - Carefree							
Low	388	1,173	56,311	251	203	265	
Medium	0	0	40,744	0	0	97	
High	22	399	35,420	4	22	52	
Mature							
Low	235	537	48,691	87	53	131	
Medium	0	0	54,949	0	0	69	
High	0	0	21,781	0	0	37	
Not Private Households	198	198	9.292	302	81	103	





© 2023 CACI Limited and all other applicable third party notices (Acorn) can be found at www

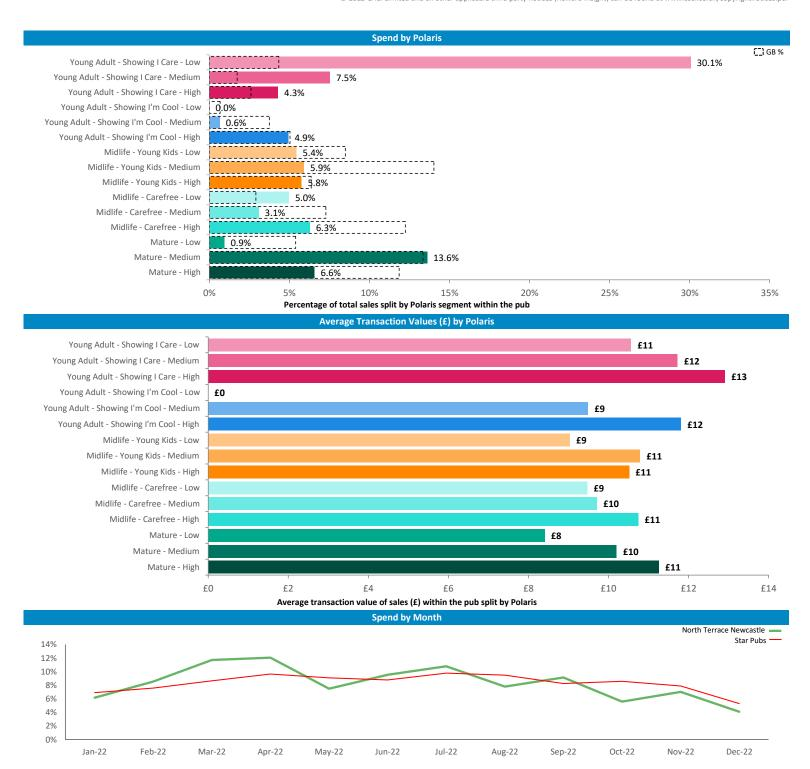




Transactional Data Summary - North Terrace Newcastle



PUBS&BARS
© 2023 CACI Limited and all other applicable third party notices (Reward Insight) can be found at www.caci.co.uk/copyrightnotices.pdf

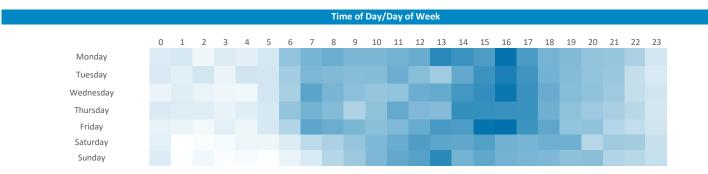




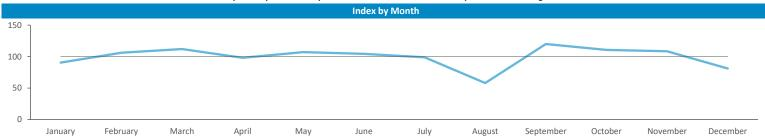
Mobile Data Summary - North Terrace Newcastle



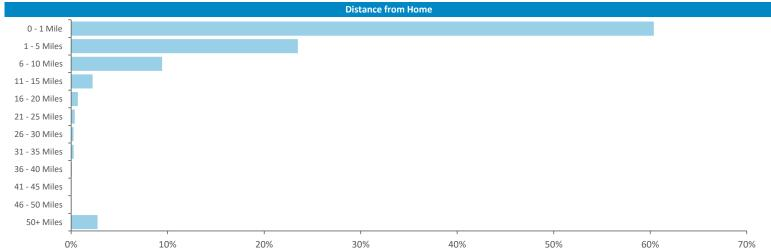
© 2023 CACI Limited and all other applicable third party notices (©2022, Digital Envoy. All Rights Reserved) can be found at www.caci.co.uk/copyrightnotices.pdi



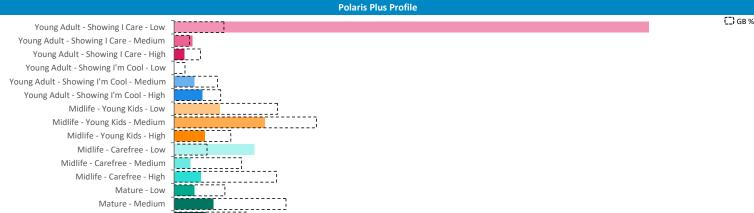
Time of day and day of week busyness from within a 60m radius of the pub calculated using GPS data



Seasonality of footfall from within 60m of the pub. Over 100 index indicates it is busier than average



Illustrates how far those seen within 60m of the pub have travelled from their home location to get there $\,$

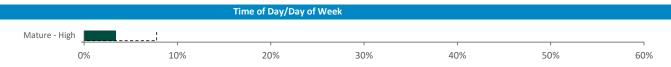




Mobile Data Summary - North Terrace Newcastle



© 2023 CACI Limited and all other applicable third party notices (©2022, Digital Envoy. All Rights Reserved) can be found at www.caci.co.uk/copyrightnotices.pc



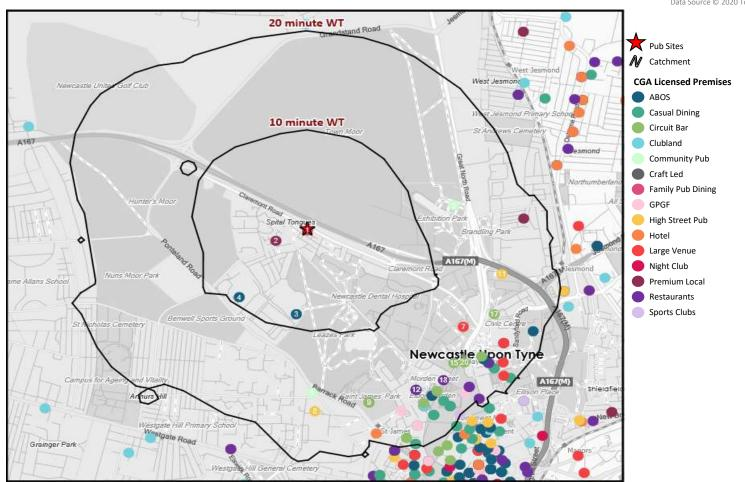
Polaris profile of people passing within 60m of the pub, these represent the potential customers walking past the door



CGA Summary - North Terrace Newcastle



© 2023 CACI Limited and all other applicable third party notices (CGA) can be found at www.caci.co.uk/copyrightnotices.pdf



	Nearest 20 Pubs							
Ref.	Name	Postcode	Operator	Segment	Distance (miles)			
1	North Terrace	NE 2 4AN	Star Pubs & Bars	Family Pub Dining	0.0			
2	Cosy Dove	NE 2 4NA	Star Pubs & Bars	Premium Local	0.1			
3	Castle Leazers Halls Of Residence	NE 2 4NY	Independent Free	ABOS	0.3			
4	Newcastle Medical School	NE 2 4LE	Independent Free	ABOS	0.3			
5	Wylam Brewery Tap	NE 2 4PZ	Wylam Brewery	Community Pub	0.5			
6	Black Bull	NE 4 6BB	Trust Inns Limited	Community Pub	0.6			
7	Northern Stage	NE 1 7RH	Independent Free	Large Venue	0.6			
8	Earl Of Pitt Street	NE 4 5ST	Independent Free	High Street Pub	0.7			
9	Newcastle United Football Club	NE 1 4ST	Independent Free	Large Venue	0.7			
9	Terrace Bar	NE 1 4ST	Independent Free	Circuit Bar	0.7			
11	Drink Art Bar	NE 2 4HE	Independent Free	High Street Pub	0.7			
12	Leazes End Companions Club	NE 1 4PG	Independent Free	Clubland	0.7			
12	Bar Loco	NE 1 4PG	Independent Free	Restaurants	0.7			
12	Red Mezze	NE 1 4PG	Independent Free	Restaurants	0.7			
15	Crows Nest	NE 1 7RY	Greene King	Circuit Bar	0.7			
15	Hotspur	NE 1 7RY	Greene King	Circuit Bar	0.7			
17	Hancock	NE 2 4PU	Mitchells & Butlers	Circuit Bar	0.7			
18	Percy Arms	NE 1 7RW	Stonegate Pub Company	Circuit Bar	0.7			
18	Happiness Inn	NE 1 7RW	Independent Free	Restaurants	0.7			
20	Junction	NE 1 7PF	Greene King	Circuit Bar	0.7			