

#### **Catchment Summary - Priory Tynemouth**



© 2023 CACL Limited and all other applicable third party notices (Acorn, Population Estimates and Projections, United and all other applicable third party notices (Acorn, Population Estimates and Projections, United and all other applicable third party notices (Acorn, Population Estimates and Projections, United and all other applicable third party notices (Acorn, Population Estimates and Projections, United and all other applicable third party notices (Acorn, Population Estimates and Projections, United and All other applicable third party notices (Acorn, Population Estimates and Projections, United and All other applicable third party notices (Acorn, Population Estimates and Projections, United and All other applicable third party notices (Acorn, Population Estimates and Projections, United Acord, Population Estimates and Population

	Over GB Average						*WT= Walktime	e, **DT= Drivetim
Around GB Average			Catchment Size (Counts)			Index vs GB Average		
	Under GB Average		10 min WT*	20 min WT*	20 min DT**	10 min WT*	20 min WT*	20 min DT*
	Population		4,847	10,268	382,852	92	71	101
						Population & Adults	18+ index is based or	all pubs
	Adults 18+		4,050	8,505	310,080	93	48	104
	Competition Pubs		20	33	380	133	103	105
	Adults 18+ per Competition Pub  % Adults Likely to Drink		203	258	816	25	31	99
	% Addits Likely to Diffik		86.0%	84.9%	82.1%	104	103	100
	Low		30.6%	22.7%	40.0%	119	88	156
Affluence	Medium		9.6%	23.7%	36.3%	24	60	92
	High		59.8%	53.6%	22.6%	178	160	68
*Affluence does not include Not Private	Households							
	18-24		253	533	37,760	64	64	122
	25-34		490	1,031	51,144	76	76	101
Age Profile	35-44		644	1,410	48,048	103	107	98
	45-64		1,479	3,087	98,273	119	118	100
	65+		1,184	2,444	74,855	128	125	102
600 400	3,500			_	120,000			
200 -	3,000 - 2,500 -				100,000 -			
000 - 800 -	2,000 -				80,000 - 60,000 -			
600 -	1,500				40,000 -			
400 -	1,000 -							
200	500 -				20,000			
18-24 25-34		-24 25-34	35-44 45	-64 65+	18-24	25-34 3	5-44 45-64	65+
■ 10 m	in WT*	<b>2</b> 0	) min WT*			■ 20 min l	DT**	
			Catchment Size (Counts)		Index vs GB Average			
			10 min WT*	20 min WT*	20 min DT**	10 min WT*	20 min WT*	20 min DT*
Gender	Male		2,379 (49%)	4,968 (48%)	187,450 (49%)	99	98	99
Gender	Female		2,468 (51%)	5,300 (52%)	195,402 (51%)	101	102	101
	Employed: Full-time		1,579 (44%)	3,409 (45%)	116,755 (41%)	105	108	99
	Employed: Part-time		440 (12%)	961 (13%)	37,165 (13%)	94	97	101
			/127 /120/1	769 (10%)	17,849 (6%)	127	106	
Economic Status (16-74)	Self employed Unemployed		437 (12%) 37 (1%)	105 (1%)	8,267 (3%)	43	106 58	66 122

See the Glossary page for further information on the above variables

Retired

**Total Worker Count** 

Other

674 (19%)

446 (12%)

2,590

1,397 (18%)

978 (13%)

4,486

42,495 (15%)

62,069 (22%)

174,167

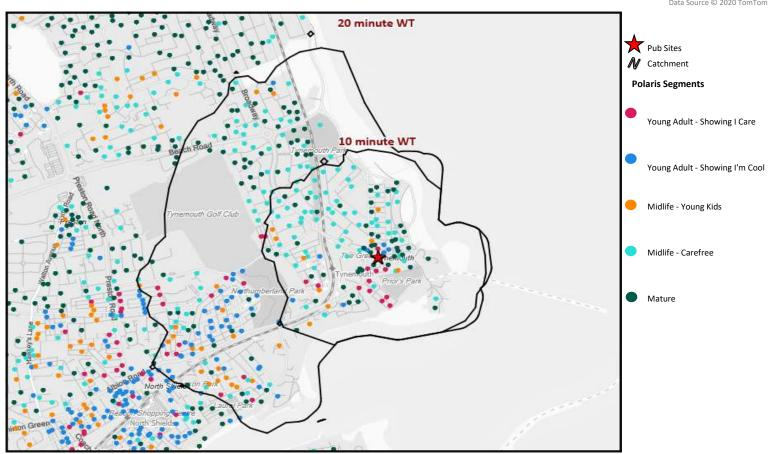
108

111





© 2023 CACI Limited and all other applicable third party notices (Acorn) can be found at www.ca



#### Polaris Profile by Catchment

\*WT= Walktime, \*\*DT= Drivetime

						.,	
	Population Count			Index vs GB average			
Polaris Segment	10 min WT*	20 min WT*	20 min DT**	10 min WT*	20 min WT*	20 min DT**	
Young Adult - Showing I Care	460	702	27,305	127	92	99	
Young Adult - Showing I'm Cool	231	1,504	37,665	62	192	132	
Midlife - Young Kids	258	778	108,148	20	29	111	
Midlife - Carefree	1,986	3,077	66,333	233	172	102	
Mature	1,115	2,442	67,431	98	103	78	
Not Private Households	0	2	3,198	0	2	72	
Total	4,050	8,505	310,080			·	





© 2023 CACI Limited and all other applicable third party notices (Acorn) can be found at www

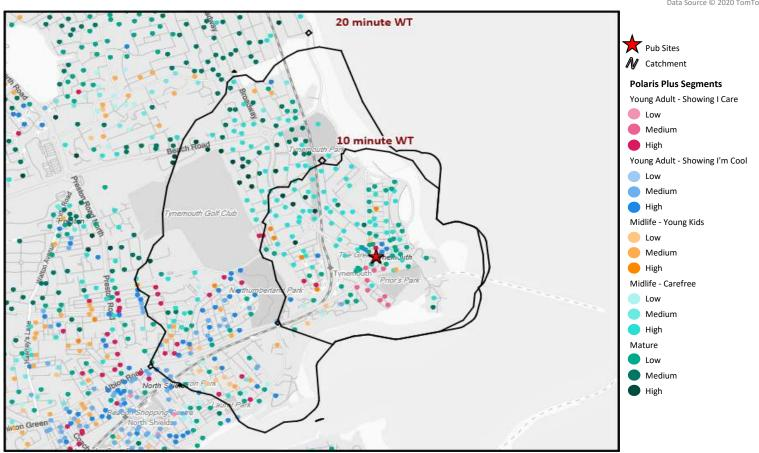








© 2023 CACI Limited and all other applicable third party notices (Acorn) can be found at www.caci.co.uk/copyrightnotices.pdf
Data Source © 2020 TomTom



#### Polaris Plus Profile by Catchment

\*WT= Walktime, \*\*DT= Drivetime

				*WI= Walktime, **DI= Drivetime				
	F	Population Count			Index vs GB average			
Polaris Plus Segment	10 min WT*	20 min WT*	20 min DT**	10 min WT*	20 min WT*	20 min DT**		
Young Adult - Showing I Care								
Low	0	0	13,737	0	0	106		
Medium	274	274	6,527	496		154		
High	186	428	7,041	136		67		
Young Adult - Showing I'm Cool								
Low	0	0	0	0	0	0		
Medium	47	531	17,752	31	169	155		
High	184	973	19,913	102	256	143		
Midlife - Young Kids								
Low	25	150	56,107	6	16	163		
Medium	39	394	36,872	6	31	80		
High	194	234	15,169	89	51	91		
Midlife - Carefree								
Low	211	390	26,469	153	135	251		
Medium	0	133	17,580	0	23	84		
High	1,775	2,554	22,284	401		66		
Mature								
Low	1,003	1,392	27,810	417				
Medium	29	681	33,817	6	63	86		
High	83	369	5,804	22	46	20		
Not Private Households	0	2	3,198	0	2	72		





© 2023 CACI Limited and all other applicable third party notices (Acorn) can be found at www

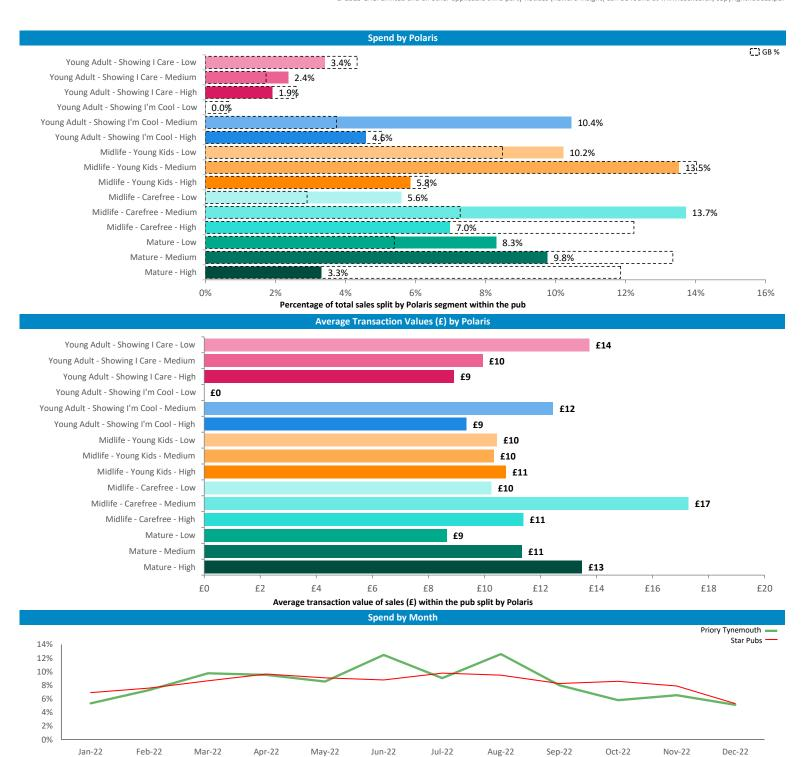




#### **Transactional Data Summary - Priory Tynemouth**



© 2023 CACI Limited and all other applicable third party notices (Reward Insight) can be found at www.caci.co.uk/copyrightnotices.pdf






#### **Mobile Data Summary - Priory Tynemouth**



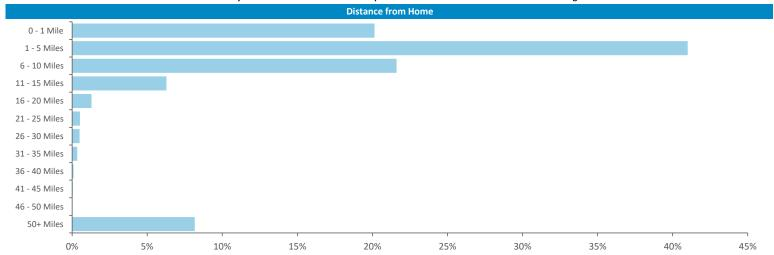
© 2023 CACI Limited and all other applicable third party notices (©2022, Digital Envoy. All Rights Reserved) can be found at www.caci.co.uk/copyrightnotices.pd



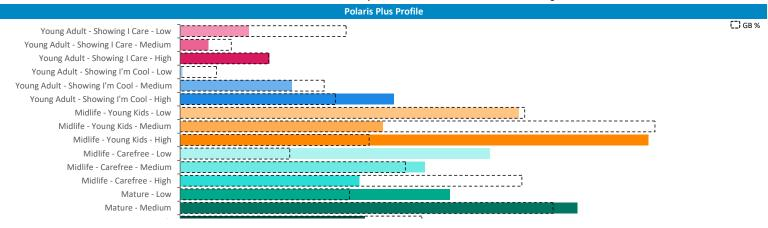
Time of day and day of week busyness from within a 60m radius of the pub calculated using GPS data



Seasonality of footfall from within 60m of the pub. Over 100 index indicates it is busier than average



Illustrates how far those seen within 60m of the pub have travelled from their home location to get there

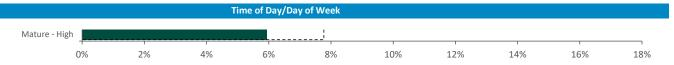




# **Mobile Data Summary - Priory Tynemouth**



© 2023 CACI Limited and all other applicable third party notices (©2022, Digital Envoy. All Rights Reserved) can be found at www.caci.co.uk/copyrightnotices.pdf



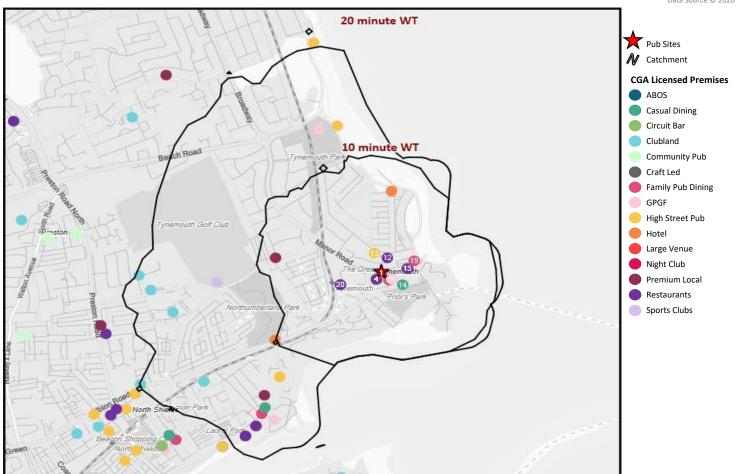
Polaris profile of people passing within 60m of the pub, these represent the potential customers walking past the door



#### **CGA Summary - Priory Tynemouth**



© 2023 CACI Limited and all other applicable third party notices (CGA) can be found at www.caci.co.uk/copyrightnotices.pd



	Nearest 20 Pubs							
Ref	Name	Postcode	Operator	Segment	Distance (miles)			
1	Tynemouth & District Working Mens Club & In	NE30 4DX	Independent Free	Clubland	0.0			
1	Priory	NE30 4DX	Star Pubs & Bars	Family Pub Dining	0.0			
1	Cumberland Arms	NE30 4DX	Greene King	Family Pub Dining	0.0			
4	Allards Lounge	NE30 4BP	Independent Free	High Street Pub	0.0			
4	Vineyard 72	NE30 4BP	Independent Free	High Street Pub	0.0			
4	Blind Pig	NE30 4BP	Independent Free	High Street Pub	0.0			
4	Buddha Lounge	NE30 4BP	Independent Free	ABOS	0.0			
4	Head Of Steam	NE30 4BP	Camerons	Circuit Bar	0.0			
4	77 Front Street	NE30 4BP	Independent Free	Restaurants	0.0			
10	Lola Jeans	NE30 4BS	Independent Free	Family Pub Dining	0.0			
11	Salutation	NE30 4BT	Stonegate Pub Company	GPGF	0.0			
12	Gulshan	NE30 4EE	Star Pubs & Bars	Restaurants	0.1			
13	Yard House	NE30 4LT	Independent Free	High Street Pub	0.1			
14	Rileys Fish Shack	NE30 4BY	Independent Free	Casual Dining	0.1			
15	Pleased To Meet You	NE30 4DZ	Ladhar Leisure	Circuit Bar	0.1			
15	Turks Head	NE30 4DZ	Greene King	Premium Local	0.1			
15	Ora	NE30 4DZ	Independent Free	Restaurants	0.1			
15	Gate Of India	NE30 4DZ	Independent Free	Restaurants	0.1			
19	Gibraltar Rock Restaurant	NE30 4EB	Ei Group	Family Pub Dining	0.1			
20	Platform 2	NE30 4RE	Independent Free	Premium Local	0.2			