

Catchment Summary - Kings Arms Reeth



© 2023 CACI Limited and all other applicable third party notices (Acorn, Population Estimates and Projections, Up to Date Demographics) can be found at

	Over GB Average						*WT= Walktime	e, **DT= Drivetim
	Around GB Average		Cat	chment Size (Cou	ints)	In	dex vs GB Avera	age
	Under GB Average		10 min WT*	20 min WT*	20 min DT**	10 min WT*	20 min WT*	20 min DT*
	Population		682	852	9,147	13	6	2
	·				-,		s 18+ index is based on	
	Adults 18+		618	763	8,037	14	4	3
	Competition Pubs		1	2	32	7	6	9
	Adults 18+ per Competition	n Pub	618	382	251	75	46	30
	% Adults Likely to Drink		86.1%	86.2%	84.6%	104	105	103
	Low		7.4%	6.0%	13.5%	29	23	52
Affluence	Medium		18.0%	32.0%	49.9%	46	81	127
	High		74.4%	61.7%	35.3%	222	184	105
*Affluence does not include Not Privat	te Households							
	18-24		20	20	278	36	29	37
	25-34		73	90	790	81	79	65
Age Profile	35-44 45-64		62	72	922	71	124	78
	65+		201 262	269 312	2,947 3,100	201	124 192	126 177
00 - 50 - 00 - 18-24 25-34 ■ 10 r		00 - 00	34 35-44 45- 1 20 min WT*	64 65+	2,500 - 2,000 - 1,500 - 1,000 - 500 - 0	25-34 35 2 0 min	5-44 45-64 DT**	65+
			Cat	chment Size (Cou	ınts)	In	dex vs GB Avera	age
			10 min WT*	20 min WT*	20 min DT**	10 min WT*	20 min WT*	20 min DT*
			335 (49%)	433 (51%)	4,530 (50%)	99	103	100
Gender	Male		_					
Gender	Male Female		347 (51%)	419 (49%)	4,617 (50%)	101	97	100
Gender	Female							100
Gender	Female Employed: Full-time		173 (34%)	210 (33%)	2,501 (38%)	82	80	100 90
Gender Economic Status	Female							100

See the Glossary page for further information on the above variables

Total Worker Count

Retired

Other

114 (22%)

44 (9%)

307

134 (21%)

50 (8%)

424

1,490 (22%)

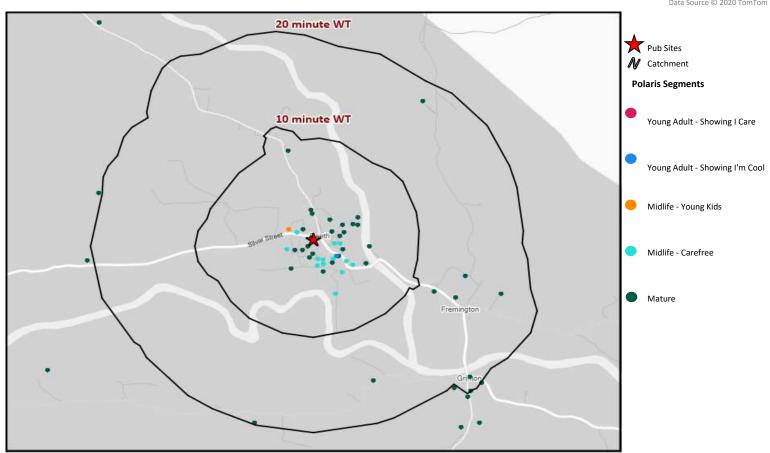
593 (9%)

5,481





© 2023 CACI Limited and all other applicable third party notices (Acorn) can be found at www.caci.co.uk/copyrightnotices.pdf
Data Source © 2020 TomTom



Polaris Profile by Catchment

*\\/T-	Walktime.	**DT-	Drivetime
VV I —	vvaikuiiie,	<i>D</i> 1-	Dilvetillie

						,	
	Population Count			Inc	ndex vs GB average		
Polaris Segment	10 min WT*	20 min WT*	20 min DT**	10 min WT*	20 min WT*	20 min DT**	
Young Adult - Showing I Care	0	0	135	0	0	19	
Young Adult - Showing I'm Cool	4	4	336	7	6	45	
Midlife - Young Kids	10	10	529	5	4	21	
Midlife - Carefree	166	166	1,276	128	103	75	
Mature	437	581	5,656		272		
Not Private Households	1	2	105	11	18	91	
Total	618	763	8,037		·		





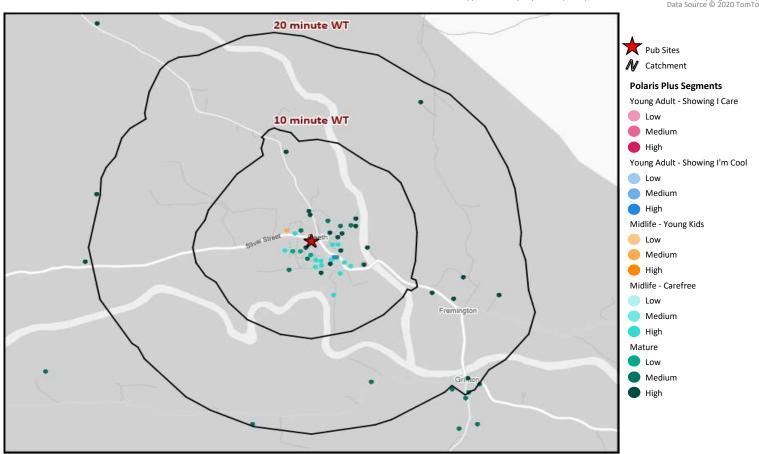
© 2023 CACI Limited and all other applicable third party notices (Acorn) can be found at www.caci.co.uk/copyrightnotices.pdf
Data Source © 2020 TomTom

20 minute WT

Pub Sites



© 2023 CACI Limited and all other applicable third party notices (Acorn) can be found at www.caci.co.



Polaris Plus Profile by Catchment

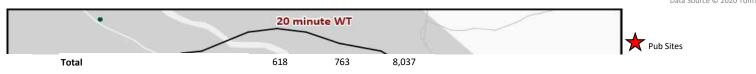
*WT= Walktime, **DT= Drivetime

	*WI = Walktime, **DI = Drivetim							
	P	opulation Cou	nt	Inc	Index vs GB average			
Polaris Plus Segment	10 min WT*	20 min WT*	20 min DT**	10 min WT*	20 min WT*	20 min DT**		
Young Adult - Showing I Care								
Low	0	0	0	0	0	0		
Medium	0	0	0	0	0	0		
High	0	0	135	0	0	50		
Young Adult - Showing I'm Cool								
	0	0	0	0	0	0		
Medium	0	0	130	0	0	44		
High	4	4	206	14	12	57		
Midlife - Young Kids								
Low	0	0	62	0	0	7		
Medium	10	10	430	11	9	36		
High	0	0	37	0	0	9		
Midlife - Carefree								
Low	0	0	34	0	0	12		
Medium	0	0	596	0	0	110		
High	166	166	646	246	199	74		
Mature								
Low	46	46	987	125	102	207		
Medium	101	234	2,852	129	242	280		
High	290	301	1,817	500	421	241		
Not Private Households	1	2	105	11	18	91		





© 2023 CACI Limited and all other applicable third party notices (Acorn) can be found at www.caci.co

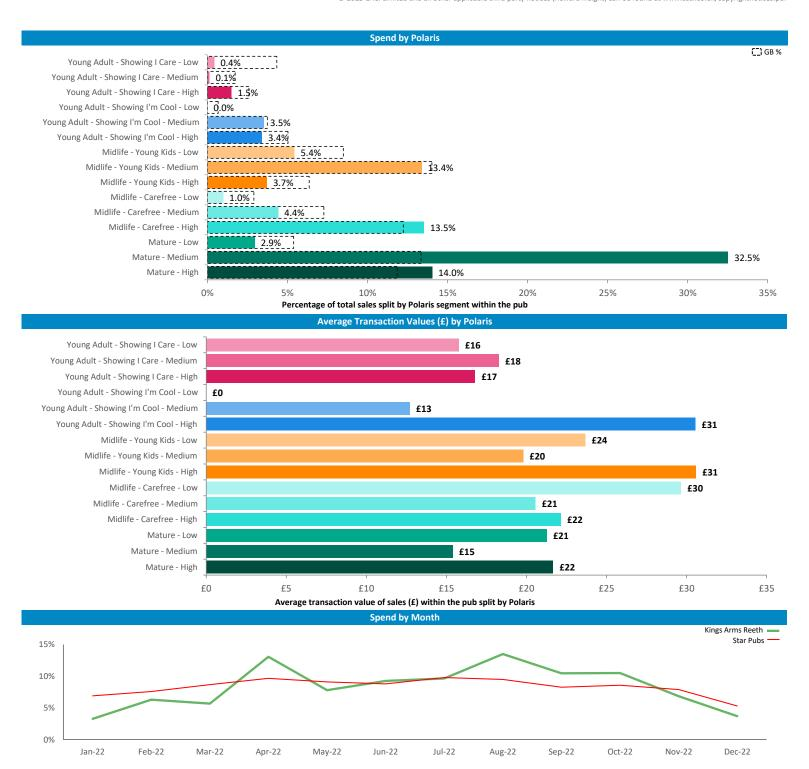




Transactional Data Summary - Kings Arms Reeth



© 2023 CACI Limited and all other applicable third party notices (Reward Insight) can be found at www.caci.co.uk/copyrightnotices.pdf






Mobile Data Summary - Kings Arms Reeth



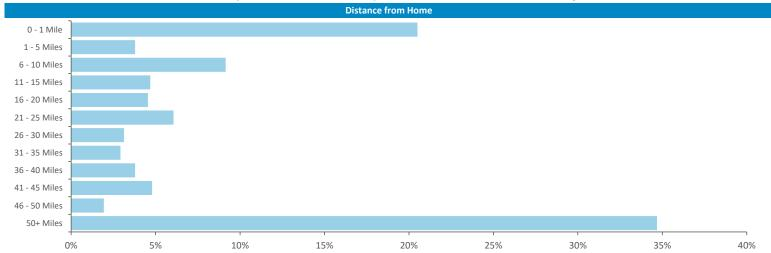
© 2023 CACI Limited and all other applicable third party notices (©2022, Digital Envoy. All Rights Reserved) can be found at www.caci.co.uk/copyrightnotices.pd



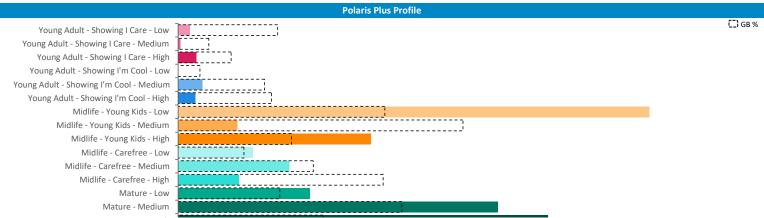
Time of day and day of week busyness from within a 60m radius of the pub calculated using GPS data



Seasonality of footfall from within 60m of the pub. Over 100 index indicates it is busier than average



Illustrates how far those seen within 60m of the pub have travelled from their home location to get there $\,$

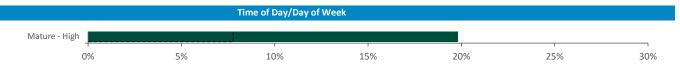




Mobile Data Summary - Kings Arms Reeth



© 2023 CACI Limited and all other applicable third party notices (©2022, Digital Envoy. All Rights Reserved) can be found at www.caci.co.uk/copyrightnotices.pd



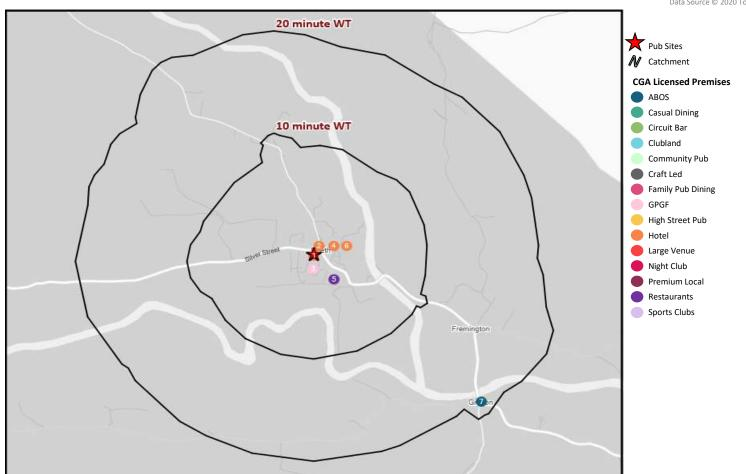
Polaris profile of people passing within 60m of the pub, these represent the potential customers walking past the door



CGA Summary - Kings Arms Reeth



© 2023 CACI Limited and all other applicable third party notices (CGA) can be found at www.caci.co.uk/copyrightnotices.pdf



	Nearest 20 Pubs							
Ref.	Name	Postcode	Operator	Segment	Distance (miles)			
1	Kings Arms	DL11 6SY	Star Pubs & Bars	Hotel	0.0			
2	Buck Hotel	DL11 6SW	Stonegate Pub Company	Hotel	0.0			
3	Black Bull Hotel	DL11 6SZ	Star Pubs & Bars	GPGF	0.0			
4	Burgoyne Hotel	DL11 6SN	Independent Free	Hotel	0.1			
5	Copper Kettle Restaurant	DL11 6TJ	Independent Free	Restaurants	0.1			
6	Arkleside Hotel	DL11 6SG	Independent Free	Hotel	0.1			
7	Bridge Inn	DL11 6HH	Marston's	ABOS	0.8			